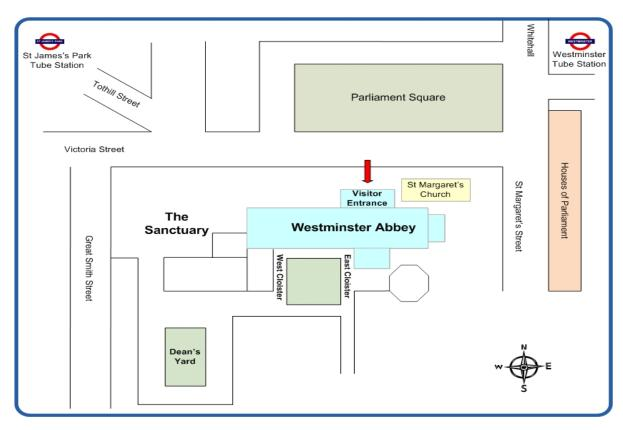




Web Student (ID Required)

How to use this ticket

- 1. Print this ticket this is proof of admission to Westminster Abbey on the date that you have selected.
- 2. Please show this ticket to the staff on arrival so that it can be scanned.
- 3. This ticket is valid for one admission only and is non-transferable, non-refundable.
- 4. The Abbey closes for visiting one hour after the published entry closure time. Visitors wishing to explore the Abbey for longer are therefore urged to arrive well in advance of the published entry closure time.



Please check opening times before your visit via the Abbey website or by calling 020 7222 5152.

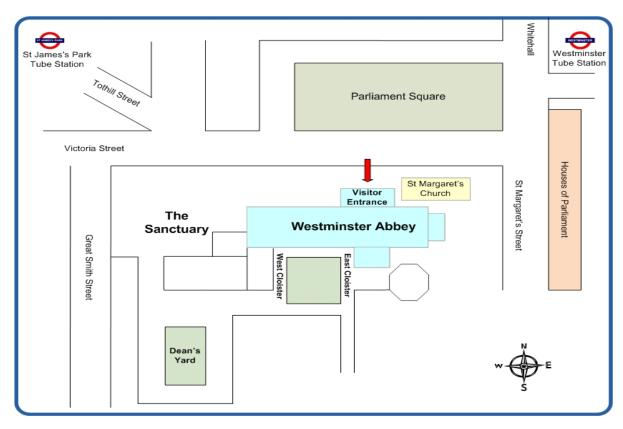




Web Student (ID Required)

How to use this ticket

- 1. Print this ticket this is proof of admission to Westminster Abbey on the date that you have selected.
- 2. Please show this ticket to the staff on arrival so that it can be scanned.
- 3. This ticket is valid for one admission only and is non-transferable, non-refundable.
- 4. The Abbey closes for visiting one hour after the published entry closure time. Visitors wishing to explore the Abbey for longer are therefore urged to arrive well in advance of the published entry closure time.



Please check opening times before your visit via the Abbey website or by calling 020 7222 5152.

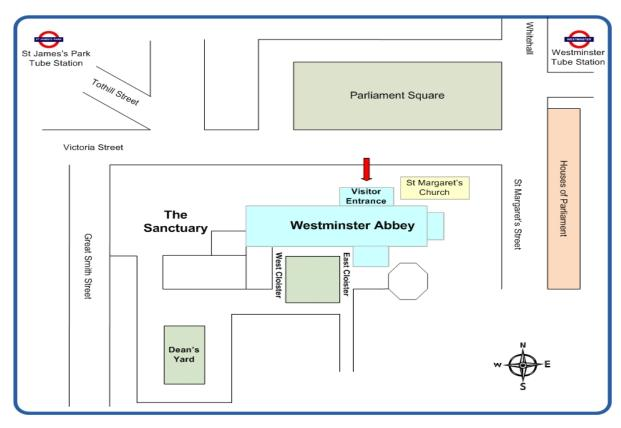




Web Student (ID Required)

How to use this ticket

- 1. Print this ticket this is proof of admission to Westminster Abbey on the date that you have selected.
- 2. Please show this ticket to the staff on arrival so that it can be scanned.
- 3. This ticket is valid for one admission only and is non-transferable, non-refundable.
- 4. The Abbey closes for visiting one hour after the published entry closure time. Visitors wishing to explore the Abbey for longer are therefore urged to arrive well in advance of the published entry closure time.



Please check opening times before your visit via the Abbey website or by calling 020 7222 5152.

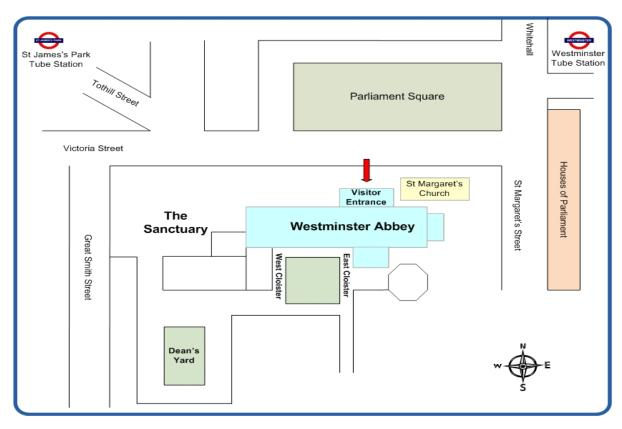




Web Student (ID Required)

How to use this ticket

- 1. Print this ticket this is proof of admission to Westminster Abbey on the date that you have selected.
- 2. Please show this ticket to the staff on arrival so that it can be scanned.
- 3. This ticket is valid for one admission only and is non-transferable, non-refundable.
- 4. The Abbey closes for visiting one hour after the published entry closure time. Visitors wishing to explore the Abbey for longer are therefore urged to arrive well in advance of the published entry closure time.



Please check opening times before your visit via the Abbey website or by calling 020 7222 5152.






Web Student (ID Required)

How to use this ticket

- 1. Print this ticket this is proof of admission to Westminster Abbey on the date that you have selected.
- 2. Please show this ticket to the staff on arrival so that it can be scanned.
- 3. This ticket is valid for one admission only and is non-transferable, non-refundable.
- 4. The Abbey closes for visiting one hour after the published entry closure time. Visitors wishing to explore the Abbey for longer are therefore urged to arrive well in advance of the published entry closure time.



Please check opening times before your visit via the Abbey website or by calling 020 7222 5152.






Web Student (ID Required)

How to use this ticket

- 1. Print this ticket this is proof of admission to Westminster Abbey on the date that you have selected.
- 2. Please show this ticket to the staff on arrival so that it can be scanned.
- 3. This ticket is valid for one admission only and is non-transferable, non-refundable.
- 4. The Abbey closes for visiting one hour after the published entry closure time. Visitors wishing to explore the Abbey for longer are therefore urged to arrive well in advance of the published entry closure time.



Please check opening times before your visit via the Abbey website or by calling 020 7222 5152.






Web Student (ID Required)

How to use this ticket

- 1. Print this ticket this is proof of admission to Westminster Abbey on the date that you have selected.
- 2. Please show this ticket to the staff on arrival so that it can be scanned.
- 3. This ticket is valid for one admission only and is non-transferable, non-refundable.
- 4. The Abbey closes for visiting one hour after the published entry closure time. Visitors wishing to explore the Abbey for longer are therefore urged to arrive well in advance of the published entry closure time.



Please check opening times before your visit via the Abbey website or by calling 020 7222 5152.